Registration

- You can fill in the online registration form on www.pathologyoutlines.com (confereces page)
- Alternatively, you can contact the Organization Office or fill in the paper registration form and send it to: malpighi.pathologyacademy@gmail.com
- Send a copy of the wire transfer to <u>malpighi.pathologyacademy@gmail.com</u> and please, ensure that your name is stated on your payment in order to easily identify it.
- If you pay by cheque, send it to: MALPIGHI PATHOLOGY ACADEMY
 Via Borgo Pinti, 34
 50121 Firenze
 Italy

Registration fee

The registration fee is € 400 which includes all scientific sessions, online course educational materials, coffee breaks, light lunch, continuing education credit and MAP membership fee for 2019.

As a member of MAP you will have a special price to join further live activities in 2019.

Payment information

Payment should be made as follows:

⇒ wire transfer⇒ bank cheque

Both must be made payable to:

Account Holder: MALPIGHI PATHOLOGY ACADEMY Account Address: Via Borgo Pinti, 34 – 50121 Firenze

Account Number: 47055863

Bank: CRÉDIT AGRICOLE CARISPEZIA

Bank Address: Via San Cipriano 33/35 - 19124 La Spezia

Bank Code: ABI 06030 - CAB 10726

IBAN: IT21 R060 3010 7260 0004 7055 863

BIC: CRFIIT2S354

Cancellation

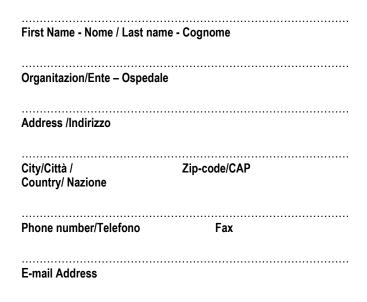
Notifications of cancellations must be made in writing and sent by email to malpighi.pathologyacademy@gmail.com on or before February 15, 2019 in order for registration fee to be refunded.

- ✓ Up to and including February 15, 2019: registration fee will be refunded less € 50 administration fee.
- After February 15, 2019: no refunds on registration fees will be made. Substitutions can be made if a colleague can take your place.

Registration Form

Recent Developments and New Concepts in Genitourinary and Gynecologic Pathology

malpighi.pathologyacademy@gmail.com



CME

European Accreditation Council for Continuing Medical Education

An application has been made to the UEMS-EACCME® for CME accreditation of this event

American Medical Association (AMA)

Through an agreement between the European Union of Medical Specialists and the American Medical Association, physicians may convert EACCME® credits to an equivalent number of *AMA PRA Category1 Credits™*. Information on the process to convert EACCME® credit to AMA credit can be found at https://www.ama-assn.org/education/uemseaccme-credit-recognition

Royal College of Physicians and Surgeons of Canada

Live educational activities, occurring outside of Canada, recognized by the UEMS-EACCME® for CME credits, are deemed to be Accredited Group Learning Activities (Section 1) as defined by the Maintenance of Certification Program of the Royal College of Physicians and Surgeons of Canada.

http://www.rovalcollege.ca/rcsite/cpd/maintenance-of-certification-program-e

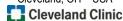


April 9-10-11, 2019

Recent Developments and New Concepts in Genitourinary and Gynecologic Pathology

Course Directors: Cristina Magi-Galluzzi, MD, PhD

Robert J. Tomsich Pathology and Laboratory Medicine Institute and Glickman Urological Institute Cleveland Clinic and Lerner Research Institute Cleveland, OH – USA



Glenn McCluggage, FRCPath

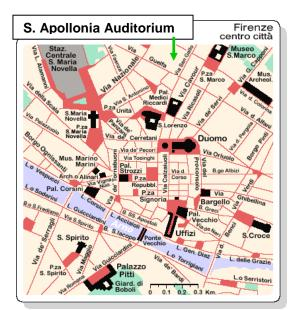
Royal Group of Hospitals Trust and Queen's University Belfast, Ireland



S. Apollonia Auditorium Via San Gallo, 25 – Firenze, Italy

Tuesday, April 9, 2019

09.45	Registration
12.45 13.00	Welcome and Introduction Diagnostic criteria and role of immunostains in limited prostate
14.00	cancer <i>C. Magi-Galluzzi MD, PhD</i> Prostate cancer grading, staging & reporting: recent
15.00	developments <i>C. Magi-Galluzzi MD, PhD</i> Coffee break
15.30	HPV-related cervical adenocarcinomas and selected benign mimics of cervical glandular neoplasia G. McCluggage, FCRPath
16.30	Non-HPV-related cervical adenocarcinomas G. McCluggage, FCRPath
17.30	Selected prostatic lesions – Slide Seminar C. Magi-Galluzzi MD, PhD
18.30	Welcome reception
Wednesday, April 10, 2019	
09.00	Endometrial carcinomas: morphological subtypes and areas of diagnostic difficulty <i>G. McCluggage</i> , <i>FCRPath</i>
10.00	Problematic areas of benign endometrial pathology G. McCluggage, FCRPath
11.00	Coffee break
11.30	Germ cell tumors in adult patients: old & new concepts C. Magi-Galluzzi MD, PhD
12.30	Papillary urothelial lesions C. Magi-Galluzzi MD, PhD
13.30	Light Lunch
14.30	Common renal neoplasms and their differential diagnoses C. Magi-Galluzzi MD, PhD
15.30	The dual pathway of tubo-ovarian serous carcinogenesis: an update with implications for site assignment and FIGO staging <i>G. McCluggage, FCRPath</i>
16.30	Coffee break
17.00	Gynaecologic Pathology - Slide Seminar G. McCluggage, FCRPath
18.00	Adjourn
Thursday, April 11, 2019	
08.30	Selected areas of ovarian sex cord-stromal tumours G. McCluggage, FCRPath
09.30	Gynaecologic Pathology - Slide Seminar G. McCluggage, FCRPath
10.30	Common challenging diagnosis in bladder biopsy and TURP C. Magi-Galluzzi MD, PhD
11.30	Coffee break
12.00	Selected bladder and renal lesions – Slide Seminar C. Magi-Galluzzi MD, PhD
13.00	Course Conclusion



S. Apollonia Auditorium Via San Gallo, 25 – Florence, Italy



Learning Objectives

The course is designed to help pathologists:

Update current knowledge of pathology of special subtype tumors of the Endometrial carcinoma, Germ Cell tumor and papillary urothelial lesion.

Review pathological features of HPV and non HPV- related adenocarcinoma of the cervix and discuss the tubo-ovarian serous carcinogenesis.

Describe criteria for diagnosis in bladder and prostatic pathology in order to compare different entities which may pose relevant difficulties in today's practice.

Utilize practical slide seminar sessions to discuss and compare morphological criteria applied to Diagnostic Gynecologic and Urologic Pathology.

GENERAL INFORMATION

The Foundation MALPIGHI PATHOLOGY ACADEMY will hold a three-day course focusing on an update on Genitourinary and Gynecologic pathology.

Official language: English

Course Directors:

Glenn McCluggage, FRCPath

Royal Group of Hospitals Trust and Queen's University

Belfast, Ireland

Cristina Magi-Galluzzi, MD, PhD

Director, Genitourinary Pathology

Professor of Pathology

Robert J. Tomsich Pathology and Laboratory Medicine Institute

and Glickman Urological Institute

Cleveland Clinic and Lerner Research Institute

Cleveland, OH - USA

Location:

S. Apollonia Auditorium

Via San Gallo, 25 - Firenze, Italy

Course Organizer:

Franco Fedeli, MD

Anatomia Patologica - Ospedale S. Andrea

La Spezia – Italy

Faculty Board:

Franco Fedeli. MD

Anatomia Patologica - Ospedale S. Andrea

La Spezia – Italy

Saul Suster, MD

Department of Pathology

Medical College of Wisconsin - Milwaukee WI, USA

Organization Office:

Franco Fedeli - Claudia Massi MALPIGHI PATHOLOGY ACADEMY Via Borgo Pinti, 34

50121 Firenze (Italy)

Tel +39 3280729055 +39 3334101503

e-mail malpighi.pathologyacademy@gmail.com

Admittance: The course is for pathologists. The participant number will be limited and therefore early application is advised.

Tourist Information: www.firenzeturismo.it